# Semantic UI

### Getting Started, Containers & Segments

#### 2.4.2

# Semantic UI

### User Interface is the language of the web

**Get Started** 

New in 2.4



# CSS frameworks

From Wikipedia, the free encyclopedia

**CSS frameworks** are pre-prepared software frameworks that are meant to allow for easier, more standards-compliant web design using the Cascading Style Sheets language. Most of these frameworks contain at least a grid. More functional frameworks also come with more features and additional JavaScript based functions, but are mostly design oriented and unobtrusive. This differentiates these from functional and full JavaScript frameworks. Some notable and widely used examples are **Bootstrap** or **Foundation**. CSS frameworks offer different modules and tools:

- reset style sheet
- grid especially for responsive web design
- web typography
- set of icons in sprites or icon fonts
- styling for tooltips, buttons, elements of forms
- parts of graphical user interfaces like accordion, tabs, slideshow or modal windows (Lightbox)
- equalizer to create equal height content
- often used css helper classes (*left, hide*)



2

# What is a CSS Framework?

"framework is defined as a package made up of a structure of files and folders of standardized code (HTML, CSS, JS etc.) which can be used to support the development of websites, as a basis to start building a site."


"The aim of frameworks is to provide a common structure so that developers don't have to redo it from scratch and can reuse the code provided"



http://www.awwwards.com/what-are-frameworks-22-best-responsive-css-frameworks-for-web-design.html



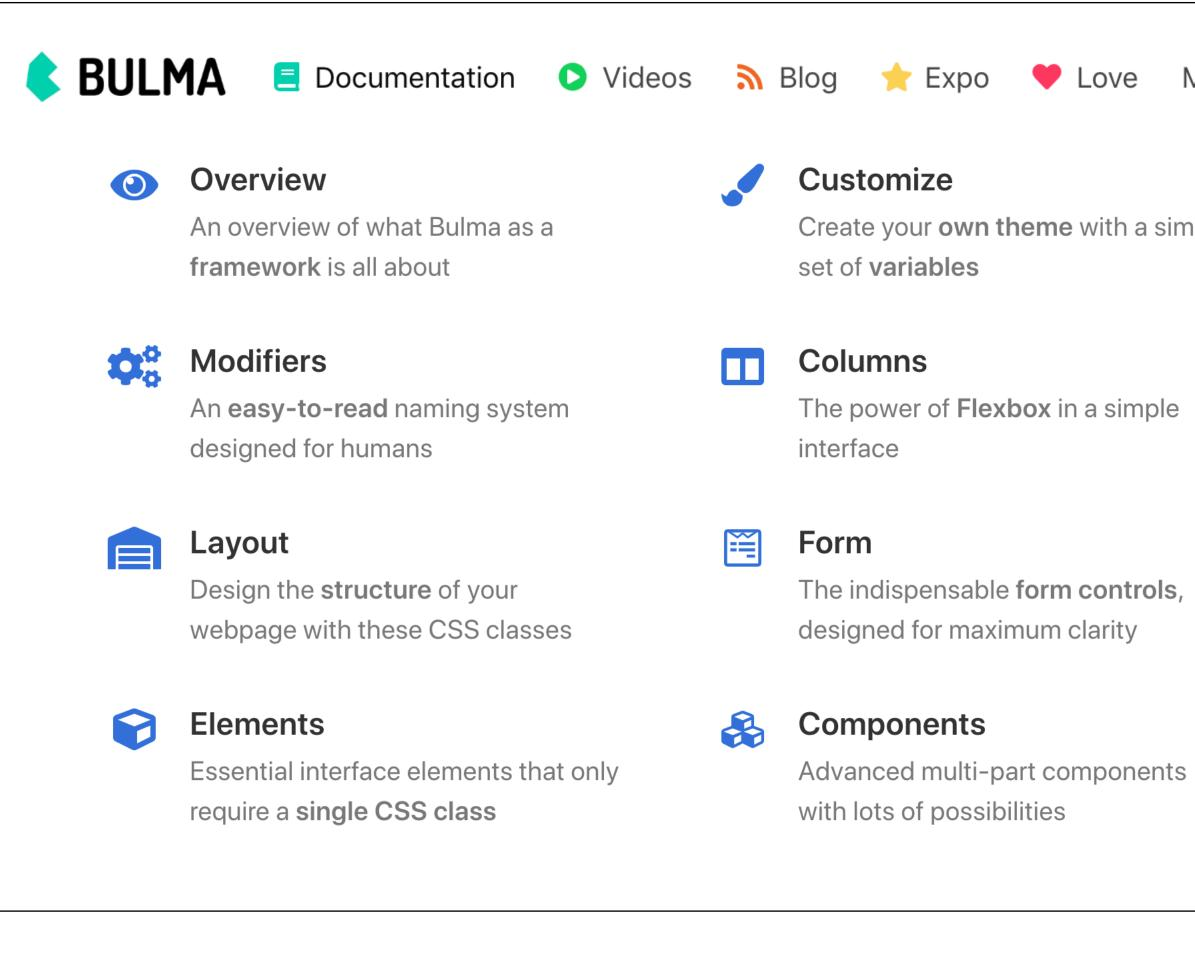
# Popular Frameworks




### http://www.sitepoint.com/5-most-popular-frontend-frameworks-compared/



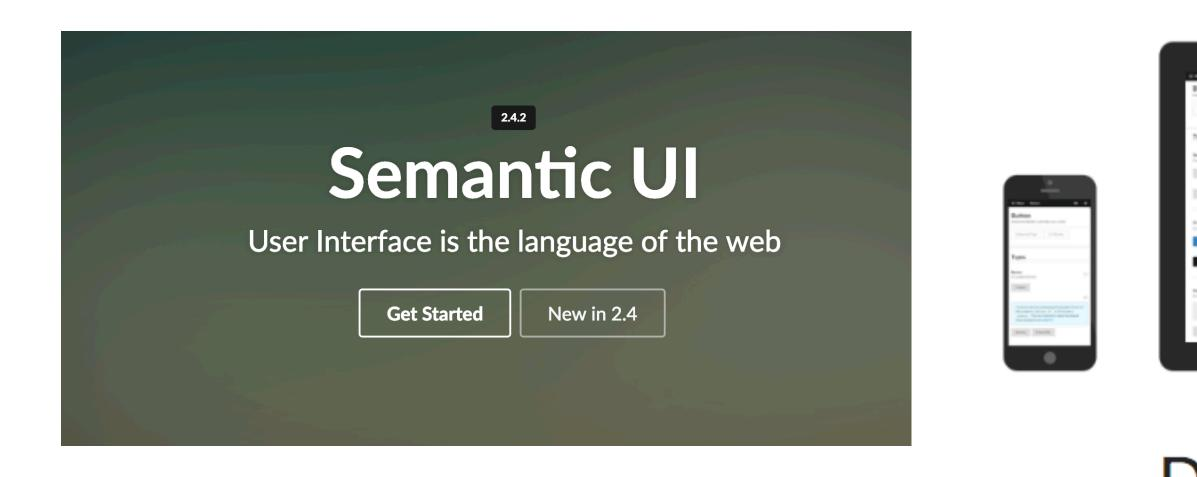
# https://bulma.io

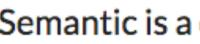


More 🗸	<b>Tailwind CSS</b>
nple	A utility-first CSS framework for rapidly building custom user interfaces.
	Tailwind is different from frameworks like Bootstrap, Foundation, or Bulma in that <b>it's not a UI ki</b>
	It doesn't have a default theme, and there are no built-in UI components.
	On the flip side, it also has no opinion about how your site should look and doesn't impose desig decisions that you have to fight to undo.
	If you're looking for a framework that comes with a menu of predesigned widgets to build your si with, Tailwind might not be the right framework for you.
	But if you want a huge head start implementing a custom design with its own identity, Tailwind n be just what you're looking for.
	https://tailwindcss.com



5





### Concise HTML

Semantic UI treats words and classes as ex

Classes use syntax from natural languages relationships, word order, and plurality to intuitively.

Get the same benefits as BEM or SMACSS, but without the tedium.

	•			
	Willeman Button ( 10/16 3			
	Button Abuttor indicates a possible user action			
	31 Theres Deventored	Definition Type		
	Types		Types	
	Bulliant A standard bullian		Button Ordinality Animated Inter	
	Fallere		Libriel Icon Barii Iconfed	
	Admitten will only be heptoord for and the $P$ you set the property functions $\Psi$ , or $P$ you set a structure. We can more about keyloard focus standards at weblief.	hare	Groups States	:
	Button Feculatie		Variations Group Variations	:
······	Ordinality A harbon can be formatted to show different invels of emphasis			
	Setting your brand colors to primary and secondary color variables in some care care and color theoring for Ulaiseents	holent.		
	See			
interest in the second s				

# **Design Beautiful Websites Quicker**

Semantic is a development framework that helps create beautiful, responsive layouts using human-friendly HTML.

xchangeable concepts. s like noun/modifier	<pre><div class="ui three buttons">     <button class="ui active button">One</button>     <button class="ui button">Two</button>     <button class="ui button">Three</button>     </div></pre>				
link concepts	One	Two	Three		
hut with out the					





# <u>Using the Semantic UI Framework</u>

- Link to the framework in <head> section of all pages
- Start using framework defined classes

• Semantic css defines a large number of classes

 Your elements take on Semantic-UI styles by adopting specific classes

• All classes are preceded by "ui" to mark them as part of the framework

class ="ui container"

class ="ui segment"

class="ui header"

class="ui image"

class ="ui grid"

class="ui row"

class="ui column"



# layout.eis


# Include semantic.min.css + semantic.min.js

```
<!DOCTYPE html>
<html>
 <head>
    <meta charset="utf-8">
    <title>Bundle APP Store</title>
    <link rel="stylesheet" href="https://cdnjs.cloudflare.com/ajax/libs/semantic-ui/2.4.1/semantic.min.css">
 </head>
  <body>
    <img src="images/banner.png" class="large-centre-img">
    <section class="container">
     <%- include('./partials/_header.ejs'); %>
     <%- yield %>
     <%- include('./partials/_footer.ejs'); %>
    </section>
 </body>
</html>
```

# This makes most of the Semantic-UI components available to your project

<link rel="stylesheet" href="https://cdnjs.cloudflare.com/ajax/libs/semantic-ui/2.4.1/semantic.min.css"> <script type="text/javascript" src="https://cdnjs.cloudflare.com/ajax/libs/semantic-ui/2.2.10/semantic.min.js"></script></script></script></script></script></script></script></script></script></script></script></script></script></script></script></script></script></script></script></script></script></script></script></script></script></script></script></script></script></script></script></script></script></script></script></script></script></script></script></script></script></script></script></script></script></script></script></script></script></script></script></script></script></script></script></script></script></script></script></script></script></script></script></script></script></script></script></script></script></script></script></script></script></script></script></script></script></script></script></script></script></script></script></script></script></script></script></script></script></script></script></script></script></script></script></script></script></script></script></script></script></script></script></script></script></script></script></script></script></script></script></script></script></script></script></script></script></script></script></script></script></script></script></script></script></script></script></script></script></script></script></script></script></script></script></script></script></script></script></script></script></script></script></script></script></script></script></script></script></script></script></script></script></script></script></script></script></script></script></script></script></script></script></script></script></script></script></script></script></script></script></script></script></script></script></script></script></script></script></script></script></script></script></script></script></script></script></script></script></script></script></script></script></script></script></script></script></script></script></script></script></script></script></script></script></script></script></script></script></script></script></script></script></script></sc

<script type="text/javascript" src="https://cdnjs.cloudflare.com/ajax/libs/semantic-ui/2.2.10/semantic.min.js"></script></script></script></script></script></script></script></script></script></script></script></script></script></script></script></script></script></script></script></script></script></script></script></script></script></script></script></script></script></script></script></script></script></script></script></script></script></script></script></script></script></script></script></script></script></script></script></script></script></script></script></script></script></script></script></script></script></script></script></script></script></script></script></script></script></script></script></script></script></script></script></script></script></script></script></script></script></script></script></script></script></script></script></script></script></script></script></script></script></script></script></script></script></script></script></script></script></script></script></script></script></script></script></script></script></script></script></script></script></script></script></script></script></script></script></script></script></script></script></script></script></script></script></script></script></script></script></script></script></script></script></script></script></script></script></script></script></script></script></script></script></script></script></script></script></script></script></script></script></script></script></script></script></script></script></script></script></script></script></script></script></script></script></script></script></script></script></script></script></script></script></script></script></script></script></script></script></script></script></script></script></script></script></script></script></script></script></script></script></script></script></script></script></script></script></script></script></script></script></script></script></script></script></script></script></script></script></script></script></script></script></script></script></script></sc





# <u>Containers</u>

### http://semantic-ui.com/elements/container.html

### When To Use

A container is an element designed to contain page elements to a reasonable maximum width based on the size of a user's screen. This is useful to couple with other UI elements like grid or menu to restrict their width to a reasonable size for display.

### **Container Sizes**

Containers are designed to responsively adju they are appearing.

	Mobile	Tablet	Small Monitor	Large Monitor
Width	100%	723px 🕜	933px 🕜	1127рх 🕜
Gutter Size	1em	Fluid	Fluid	Fluid
<b>Responsive Visibility</b>	mobile only	tablet only	small monitor only	large monitor only
Device Width	below 768px	768px - 991px	992px - 1200px	above 1200px

#### Containers are designed to responsively adjust their maximum width based on the size of the screen



# ui container



#### Welcome to the App Bundle Store

- Home
- Apps
- Directions

This store brings you great app bundles week after week. We select the best power user apps from a broad range of suppliers and combine them into great leals. These are the highest quality apps from the best publishers, at great prices.

Whether you are interested in gaming or graphics design, software development or media production - we have the bundle for you. Each app bundle is designed to compliment the others, delivering you an exciting take on a scene.

Dur guarantee: at the store, we're committed to providing you, with an exceptional quality and reliability. Every application is checked in detail for stability. usability and inter-interoperability. If you are unhappy with any individual app in a bundle we will refund you the full amount for the complete suite, no questions asked.

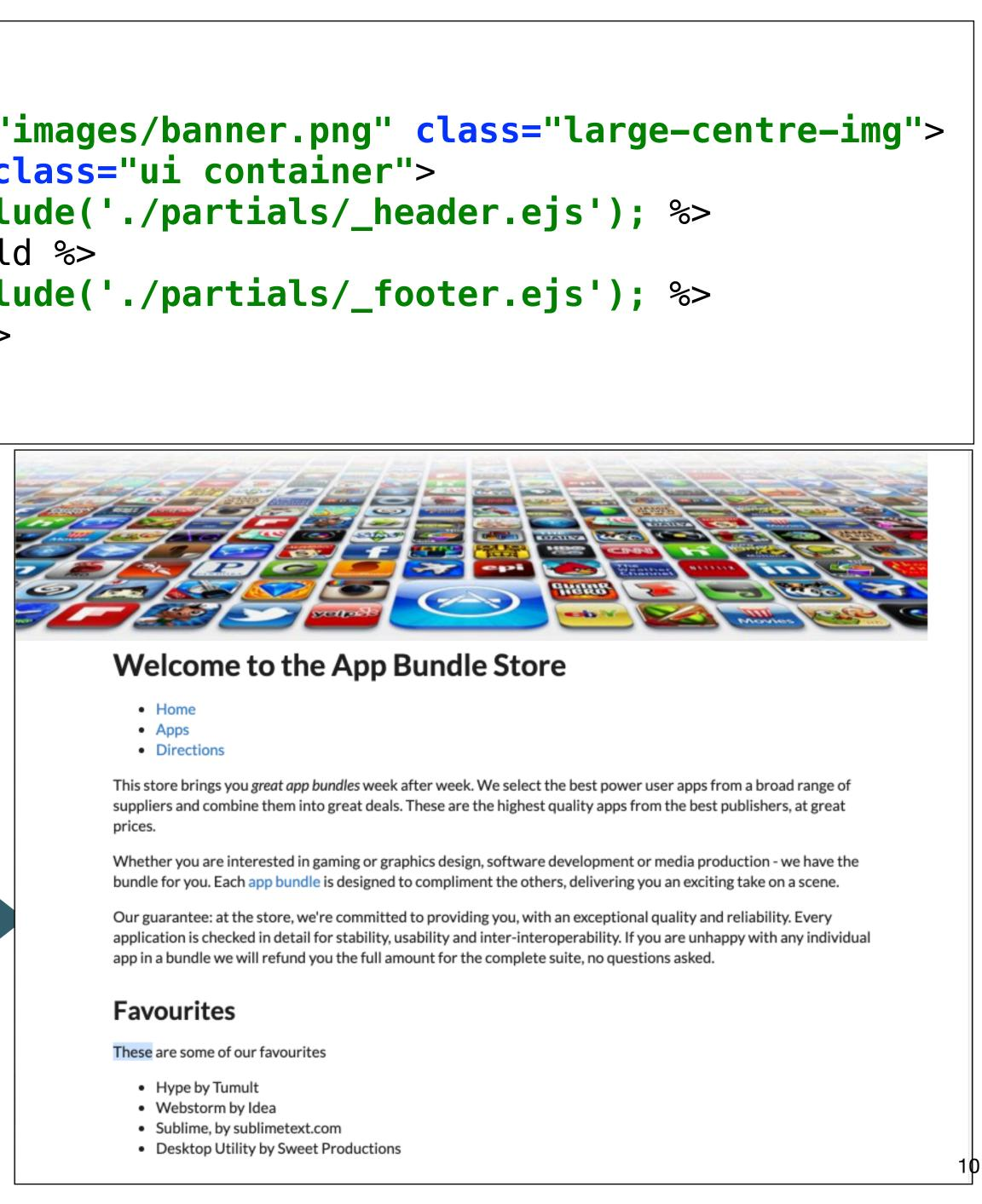
#### Favourites

These are some of our favourites

- Hype by Tumult
- Webstorm by Idea
- Sublime, by sublimetext.com
- Desktop Utility by Sweet Productions

#### Favourites

### <img src="images/banner.png" class="large-centre-img"> <section class="ui container"> <%- include('./partials/\_header.ejs'); %> <%- yield %> <%- include('./partials/\_footer.ejs'); %> </section>



### Segment A segment is used

2 Themes

### Types

Segment

A segment of conte

<article class="ui segment">

This store brings you <em> great app bundles </em> week after week. We select the best power user apps from a broad range of suppliers and combine them into great deals. These are the highest quality apps from the best

# <u>ui segment</u>

I to create a grouping of related content	C Star 44,587 Vieet
Download	
	<>
tent	

_	

This store brings you great app bundles week after week. We select the best pow user apps from a broad range of suppliers and combine them into great deals. The are the highest quality apps from the best publishers, at great prices.

Whether you are interested in gaming or graphics design, software developmer media production - we have the bundle for you. Each app bundle is designed to compliment the others, delivering you an exciting take on a scene.

Our guarantee: at the store, we're committed to providing you, with an exception quality and reliability. Every application is checked in detail for stability, usability and inter-interoperability. If you are unhappy with any individual app in a bundle will refund you the full amount for the complete suite, no questions asked.

### Favourites

These are some of our favourites

- Hype by Tumult
- Webstorm by Idea
- Sublime, by sublimetext.com
- Desktop Utility by Sweet Productions

## Favourites

We will be reviewing these favourites in the coming weeks, so please check in ag to find out why these are our favourite apps.

Why not come in and walk aroud the store? Directions are included below.

ver hese		
nt or		
onal ty le we		
ie we	<pre><article class="ui segment">    This store brings you <em> great app   broad range of suppliers and combine</em></article></pre>	
gain		





#### Segment A segment of content

# <u>Segment Types</u>

Raised A segment may be formatted to raise above the page. Pellentesque habitant morbi tristique senectus et netus et malesuada fames ac turpis egestas. Vestibulum tortor quam, feugiat vitae, ultricies eget, tempor sit amet, ante. Donec eu libero sit

Stacked

Pellentesque habitant morbi tristique senectus et netus et malesuada fames ac turpis egestas. Vestibulum tortor quam, feugiat vitae, ultricies eget, tempor sit amet, ante. Donec eu libero sit amet quam egestas semper. Aenean ultricies mi vitae est. Mauris placerat eleifend leo.

amet quam egestas semper. Aenean ultricies mi vitae est. Mauris placerat eleifend leo.

A segment can be formatted to show it contains multiple pages

 $\langle \rangle$ 

<>

1	2
	J

# Eg: Raised Segments

### Raised

A segment may be formatted to raise above the page.

Example

eleifend leo.

<div class="ui raised segment"> eleifend leo. </div>

# This button reveals source $\langle \rangle$ 4 Pellentesque habitant morbi tristique senectus et netus et malesuada fames ac turpis egestas. Vestibulum tortor quam, feugiat vitae, ultricies eget, tempor sit amet, ante. Donec eu libero sit amet quam egestas semper. Aenean ultricies mi vitae est. Mauris placerat Pellentesque habitant morbi tristique senectus et netus et malesuada fames ac turpis egestas. Vestibulum tortor quam, feugiat vitae, ultricies eget, tempor sit amet, ante. Donec eu libero sit amet quam egestas semper. Aenean ultricies mi vitae est. Mauris placerat

1	4

This store brings you great app bundles week after week. We select the best power user apps from a broad range of suppliers and combine them into great deals. These are the highest quality apps from the best publishers, at great prices.

Whether you are interested in gaming or graphics design, software development or media production - we have the bundle for you. Each app bundle is designed to compliment the others, delivering you an exciting take on a scene.

Our guarantee: at the store, we're quality and reliability. Every applic and inter-interoperability. If you a will refund you the full amount for

### Favourites

These are some of our favourites

- Hype by Tumult
- Webstorm by Idea
- Sublime, by sublimetext.com
- Desktop Utility by Sweet P

### Favourites

We will be reviewing these favour to find out why these are our favo

```
<article class="ui stacked segment">
   <p>
     This store brings you <em> great app bun
     broad range of suppliers and combine the
     publishers, at great prices. 
   Whether you are interested in gaming or
     the bundle for you. Each <a href="apps.h"
     you an exciting take on a scene. 
   Our guarantee: at the store, we're commi
     Every application is checked in detail f
     with any individual app in a bundle we w
     asked. 
   <h2>Favourites</h2>
   These are some of our favourites 
   Hype by Tumult
     >Webstorm by Idea
     Sublime, by sublimetext.com
     >Desktop Utility by Sweet Productions
   <h2>Favourites</h2>
   Ve will be reviewing these favourites
     are our favourite apps.
 </article>
</div>
```

Why not come in and walk aroud the store? Directions are included below.

ineula production - we have the bundle for you. Each app bundle is designed to compliment the others, delivering you an exciting take on a scene.

Our guarantee: at the store, we're committed to providing you, with an exceptional quality and reliability. Every application is checked in detail for stability, usability and inter-interoperability. If you are unhappy with any individual app in a bundle we will refund you the full amount for the complete suite, no questions asked.

## Favourites

These are some of our favourites

- Hype by Tumult
- Webstorm by Idea
- Sublime, by sublimetext.com
- Desktop Utility by Sweet Productions

## Favourites

We will be reviewing these favourites in the coming weeks, so please check in again to find out why these are our favourite apps.

Why not come in and walk aroud the store? Directions are included below.

Why not come in and walk aroud the store? Directions are included below.

15